## **Waveform recording** program NX-42WR

This function enables users to record sounds and to process sound levels simultaneously. Recorded data can be played on computer and used for frequency analysis.

(Uncompressed waveform WAVE file)

Sampling at 48 kHz, 24 kHz, 12 kHz, Selection of 24 bit or 16 bit

Maximum recording time (16 bit)

Memory card Sampling frequency	512 MB	2 GB
48 kHz	1 h	4 h
24 kHz	2 h	8 h
12 kHz	4 h	16 h



The NX-42WR is supplied on the 2 GB SD card. The 2 GB SD card can be used as a memory card after installing the program.

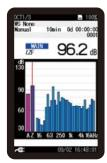
## Octave, 1/3 octave real-time analysis program NX-42RT



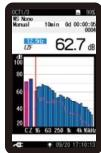
The NX-42RT is supplied on the 512 MB SD card. The 512 MB SD card can be used as a memory card after installing the program.



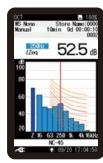
By adding the NX-42RT program to the NL-52/NL-42, octave band and 1/3 octave band analysis can be performed. Saved analysis results can be loaded and shown in an overlay graph display together with current analysis data. NC curve graph display and NC value calculation/display are also possible. Using the AS-60RT software, data can be utilized and managed on a computer.



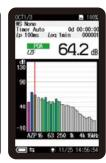
1/3 octave band analysis screen



Overlay analysis screen



NC curve screen



Partial over all screen

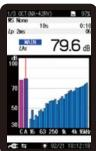


Measurement screen (Level-Time graph)


## **Reverberation Time** Measurement **Program** NX-42RV



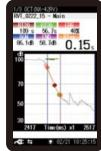
The NX-42RV is supplied on the 512 MB SD card. The 512 MB SD card can be used as a memory card after installing the program. By adding the NX-42RV program to the NL-52/42, reverberation time measurements can be performed. The measurement method is the interrupted noise method. This program allows storage of reverberation time decay curves, T20/T30 calculation, Txx calculation (reverberation time calculation based on a user-defined interval) and averaged reverberation time results displayed on the SLM screen.



Measuring screen (graph)



Measuring screen (numeric)



Reverberation time decay curve screen



Result screen (T20/T30/Txx)

## **FFT** analysis program NX-42FT



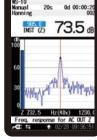
The NX-42FT is supplied on the 512 MB SD card. The 512 MB SD card can be used as a memory card after installing the program.

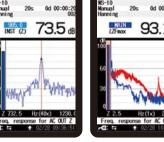


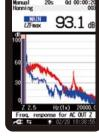
By adding the NX-42FT program to the NL-52/NL-42, FFT analysis can be performed. The analysis frequency range is 20 kHz, with 8 000 spectrum lines (200 displayed). Saved analysis results can be loaded and shown in an overlay graph display together with current analysis data. Maximum zoom ratio is x40, and the top list screen can show up to 20 lines.




Analysis screen (x1)









Analysis screen (x40)

Overlay analysis

Linear average

96.9<sub>d</sub>

Top list screen